Household Population Projection of Korea 2020~2050





Background

◆ "Household Population Projection of Korea" predicts the average size and overall demographic characteristics of nationwide households based on the recent population trends in Korea

◆ Contents of this presentation are all based on "Household Population Projection: 2020-2050", released on June 27, 2022, by Statistics Korea (Link)

◆ Statistics Korea releases "Household Population Projection" every 5 years

◆ Method Used: Headship Rate Method

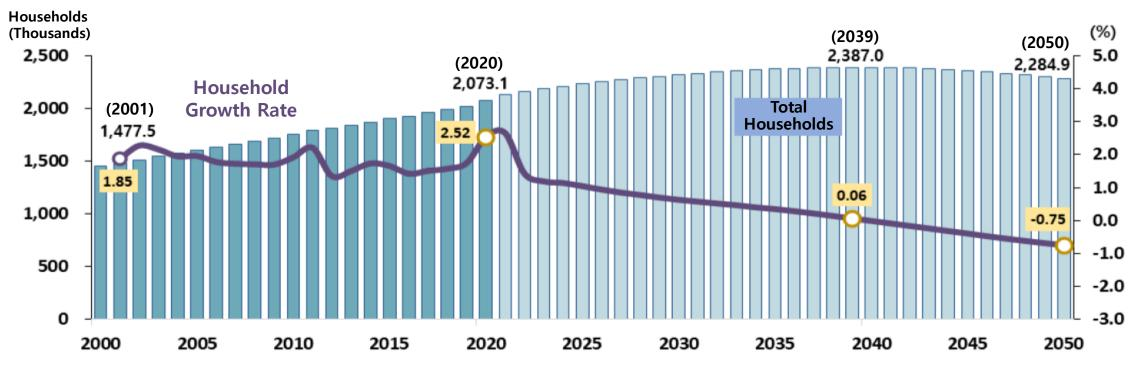
Background

◆ Household projection is based on the current population trend which is expected to continue for a certain amount of time

◆ Social economic, and environmental change could alter current population trends, thus actual result might be different

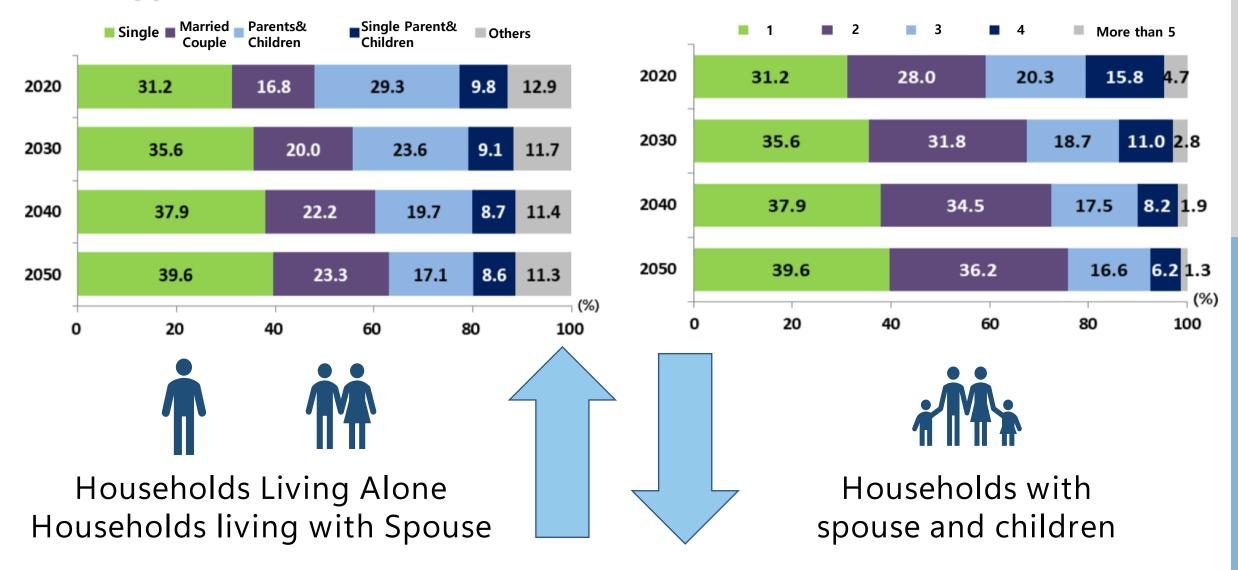
◆ The uncertainty and error of the prediction can increase with time

Total Households and its Growth Rate

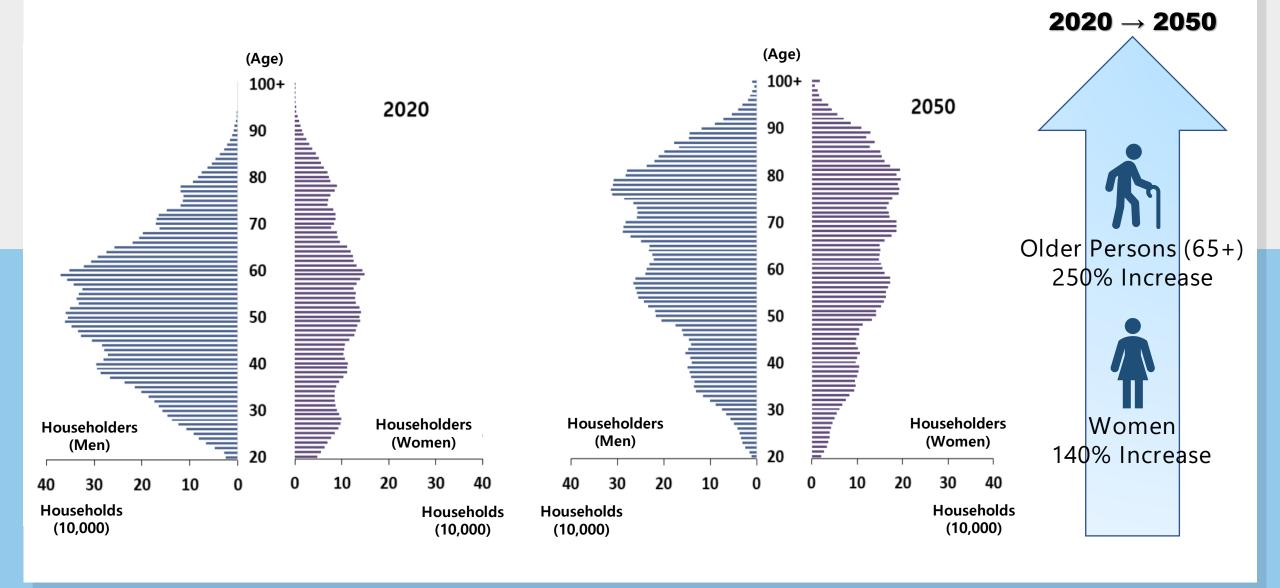


- The total number of households will be about 23 million in 2039 and 22 million in 2050
- Households growth rate increased by 2.52% in 2020 for a year, but will decrease after 2020
- Households growth rate will become <u>negative from 2040</u>, estimated to be <u>-0.75% in 2050</u>
- The average number of household members is 2.37 in 2020, and will be 1.91 in 2050
- <u>Total population peaks in 2020</u>, but the <u>number of households peaks in 2030</u> due to an increase in number of single occupancy and smaller households

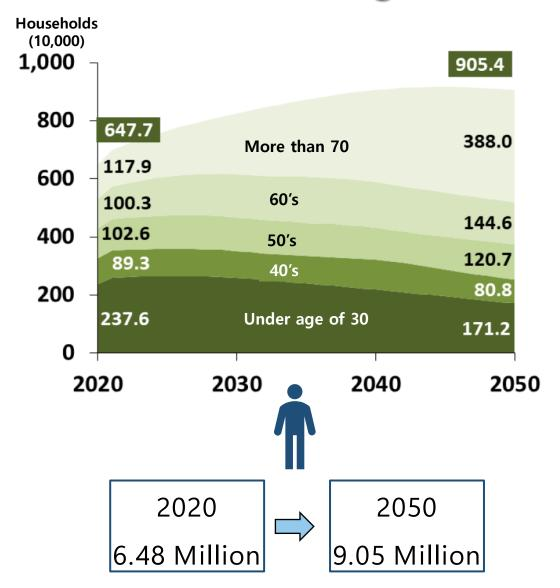
Distribution Ratio: Type of Households & Number of Members in Households

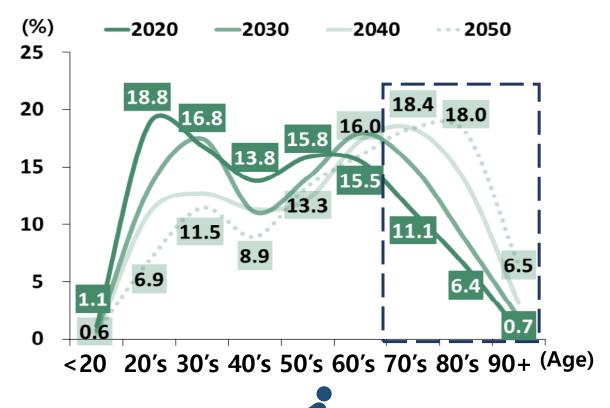


Householders: Gender & Age Ratio



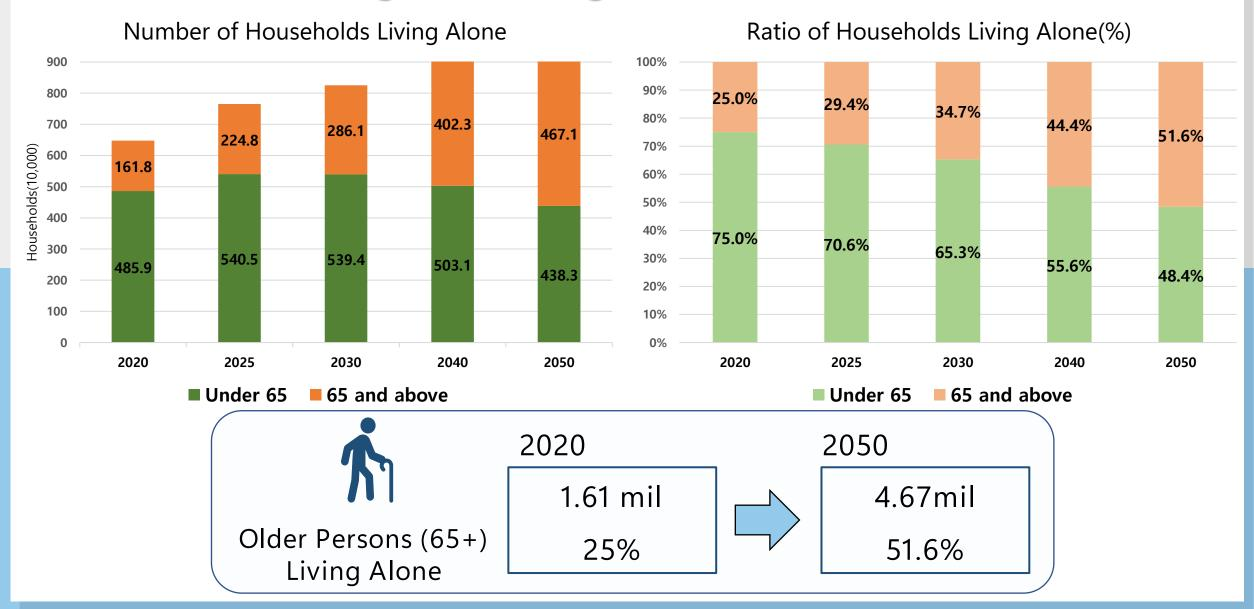
Households Living Alone



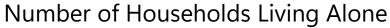


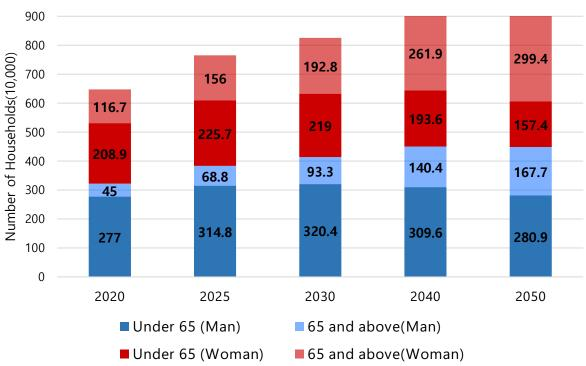
In 2050, older persons (70+) living alone will take up 42.9%(3.9 mil) of total single-occupancy households

Households Living Alone: Age

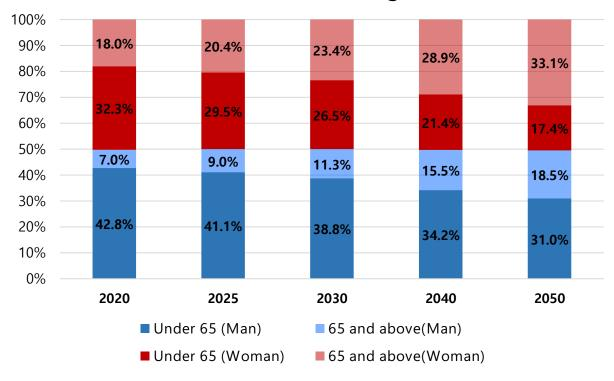


Households Living Alone: Age and Gender



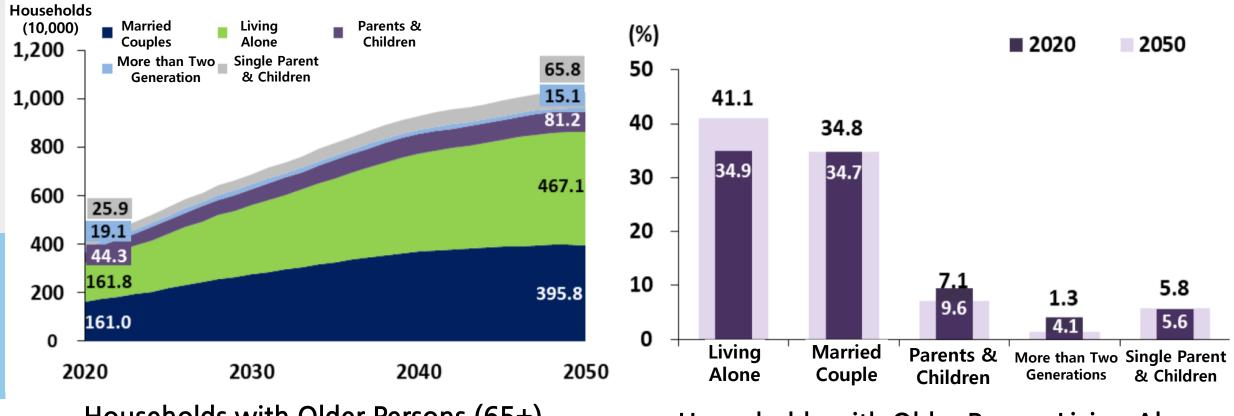


Ratio of Households Living Alone(%)

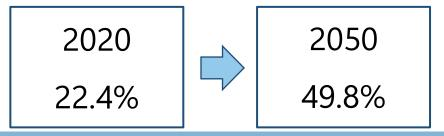


- From 2040, older women (65+) living alone will surpass women living alone under age 65
- During 2020 to 2050, more older women live alone than older men

Households with Older Persons: Number and Ratio (%)



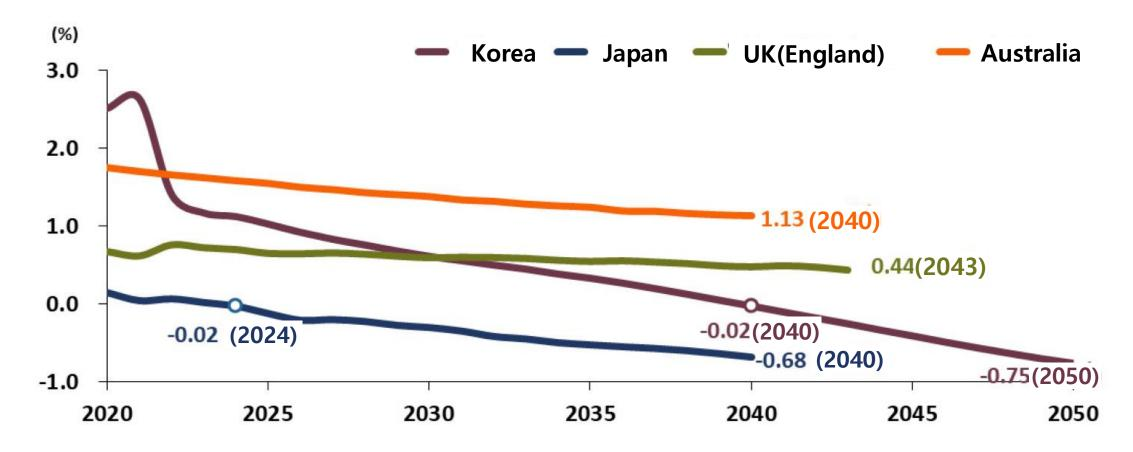
Households with Older Persons (65+)



Households with Older Person Living Alone

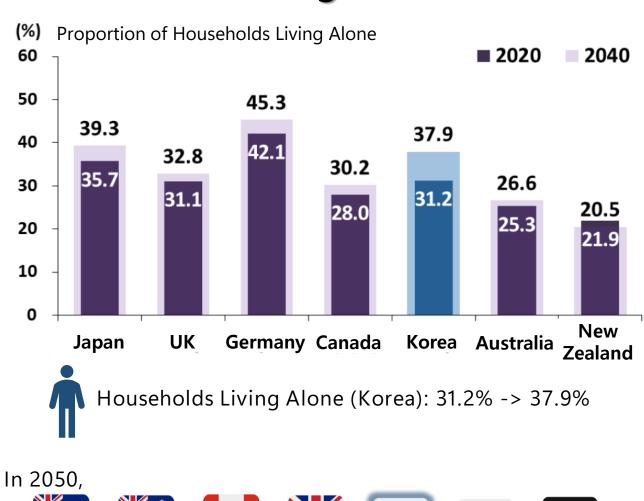


International Comparisons: Household Growth Rate



- All countries' household growth rate will decrease over time
- Korea's growth rate turns negative in 2040 (Japan turns negative in 2024)

International Comparisons: Households Living Alone & Households with Older Persons (65+)



2020 2040 Korea 22.4 43.1 UK 36.2 Japan 44.2 (%) 10 20 30

Proportion of Households with Older Persons (65+)



Households with Older Persons (Korea) : 22.4% -> 43.1%

In 2050,



















